


Our Vision

We strive to be a leading enterprise in the global pharmaceutical and healthcare markets.

Our Mission

Better health for families worldwide.

Contents



Corporate

Directors

Executive Director


Non-executive Directors

```
| (陳啟宇) | (陳啟宇) | (秋方) | (秋方) | (徐曉亮) | (徐曉亮) | (李平) | (本神) | (
```

Independent Non-executive Directors

Supervisors

Joint Company Secretaries



Authorized Representatives

Strategic Committee

Audit Committee

Nomination Committee

Remuneration and Appraisal Committee

Environmental, Social and Governance Committee

Registered Office

Principal Place of Business in the PRC

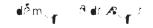
```
조 에
ኤ . 12은 서 레 - 레이
토리 - 레 , 200233, - 레
```



Principal Place of Business in Hong Kong



Legal Advisers in Hong Kong



Legal Advisers in the PRC



Auditors



Principal Banks



Company Name



Stock Abbreviation



Share Listing



A Share Registrar and Transfer Office in the PRC



H Share Registrar and Transfer Office in Hong Kong



Company's Website



Financial




	For the six months ended 30 Jun	
	2021	2020
	RMB million	V · V Am
Ou continue accepto		
Operating results	46.070	12
	16,878	13,
1 1 1 1 1 1 1 1 1 1 1 1 1 1 1 1 1 1 1	8,767	, 4
	1,343	1,2 2
El de la Companya de	3,304	2,302
Property of the second of the	2,482	1, 1
Production of the Production o	4,670	3,
Profitability	_	
. / m ^q . /	51.94%	.4 %
$\mathcal{R}_{i,j} = \mathcal{R}_{i,j} \mathfrak{R}_{i,j}$	7.96%	.2 %
a the state of the	16.32%	13. %
Earnings per share (A/A)		
Earnings per share (AAA)	0.97	0.
Ar rar dr. phr	0.97	0.
Of which: Pharmaceutical manufacturing segment		
	12,179	, 2
.1 .1	7,072	,1 8
	1,353	1,11
Sm of the contract of the second of the contract of the contra	1,257	1,11
	30 June	31 D m
	2021	2020
	RMB million	∀∀ 🗥
Assets		2
्री ^त ्र	88,422	8 3, 2
ું તું તાલું લા લાગ્યા છે.	37,804	3 , 3
	41,383	3 , 02
ति ते जा जिल्ला के जा कि जा क	10,489	, 2
<u>े नहीं भीत</u>	46.80%	4 .08%






FINANCIAL REVIEW

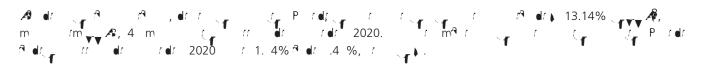


REVENUE



COST OF SALES

GROSS PROFIT




D A dr A

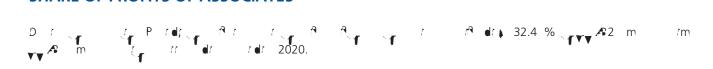
SELLING AND DISTRIBUTION EXPENSES



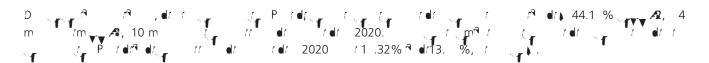
R&D EXPENSES AND R&D EXPENDITURE




SHARE OF PROFITS OF ASSOCIATES



PROFIT FOR THE PERIOD




PROFIT FOR THE PERIOD ATTRIBUTABLE TO OWNERS OF THE PARENT



DEBT STRUCTURE, LIQUIDITY AND SOURCES OF FUNDS

Total Debts

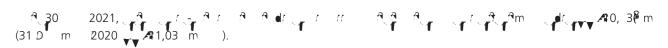


	_ ⊠ _ ¶m	."↓ _{▼▼} &
Cash and cash equivalents denominated in:	30 June 2021	31 D m 7
cash and cash equivalents denominated in	2021	2020
. <u>- </u>	7,269	,214
	164	2,1 4
	2,564	2,30
dr ft. r	72	41
M 1	420	208
j.	10,489	, 2

Gearing Ratio



Interest Rate










Maturity Structure of Outstanding Debts

	w .	.# ↓ _{▼▼} &	
	30 June 2021	31 D m / 2020	
1 1 1 1 1 1 1 1 1 1 1 1 1 1 1 1 1 1 1	15,992 2,847 4,564 1,810	14, 40 ,601 46 4	
ी	25,213	23, 43	

Available Facilities



Collateral and Pledged Assets




7,248

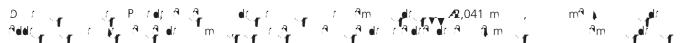
8,1



Cash Flow

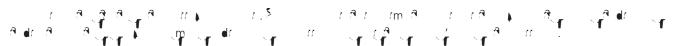


Capital Commitments and Capital Expenditures

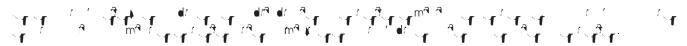


RISK MANAGEMENT

Foreign Currency Exposure




Interest Rate Exposure

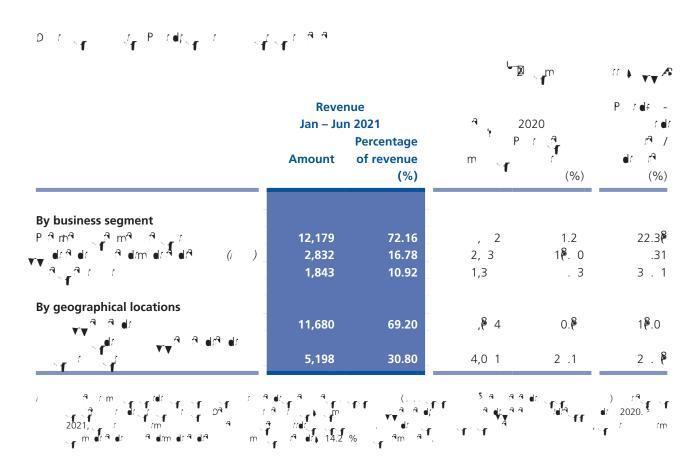


BUSINESS REVIEW


1. Discussion and Analysis on Operations








Segment Performance Overview



Management D P










of the mind resulting. Pedial community solting alternations of the control of the community of the control of 7 Tarretra de la mante de la marta del la marta de la marta del la marta de la marta del la mar The state of the s କରିଥି ମଳ ମିଶିଧୀର 2020 ମ ମଣ୍ଡି କମିଶି କମିଥି । 2021, ବିଲ୍ଲ କରିଥି ମଳ ମିଶିଧୀର 2020 କମ୍ବାନ୍ତି ମ ଲମ୍ପ୍ର ମଧ୍ୟ ଓଡ଼ିଆ ନିର୍ଦ୍ଦ ମଧ୍ୟ ଓଡ଼ିଆ ନିର୍ଦ୍ଦ 2021 । ଜନ୍ମ କରିଥି ମଳ ମିଶିଧୀର 2020 and the state of t 2020 drd r man m










Table 1 — Major pipeline drug projects

Туре	Number	Remarks
. Pygaltt	2	/
. dr ⊱mAm Ar Ageler dr rdr dr dr m	30	ाबाह्य m ^a ा m atri ते ्बारते बा ते ते ाते , ते ा ्ह्यते 2.
As filmed of a driver of more arms.	2	ार्वाती प्राप्ती (Mr. ती) atrib atr ती ती प्राप्ती (Mr. 1) ती 3. mort 1 m atrib ती प्राप्ती ती atr m atrib ती की.
drr d	13	ा और जैंद्र ती ती प्राप्त की देव mar 1 ्राक्त और र
As micht die in	1 6	راهار گاری در به به ماده به سال به سال در به د در به در ب
. r d rr	103	/
. dr .m .tdr .rdr	20	/
A P P P A AM	38	/
Sep. 1		/
\$ - A	240	/



Management D A I









Table 2 — Small molecular innovative drugs under independent development

No.	Therapeutic area	Drug name/code	Indications	R&D progress in China as at the end of the Reporting Period	R&D progress in other countries as at the end of the Reporting Period
1		5 -1 8	1. ft ftm = 📈	P i i j	(.⊀ <u>©</u>) 6.
2		\u03b4-1 01	n.e. _{th} no endo	.1 (b 1.1 b 1.	
3		W-1 01	mitted of old of the mark	Pa, a,	Pa . a a (<u>™</u> 5.a dr
4		\ x -1	Taga ma	PA A	•
		\u-1	V r . rm ² + + 1	PA AA	n (, 10 1. (.≷⊠) n
	ॉ•a ^{m − /}	₩ 1001	E dr _a m r	Pa a	PA A A A
		\u- 4	d de eed jarma dig	bu 'u'u	
8		\\ -011	E digmen	Pa a	
		¼-33 %	ma a ma a	bu u u	. 1 . 1 lb 1 . (.₹⊠*) n
10		\u-43	AR A	P A A	P A A A A
11		§ 0- <i>x/</i>	alifa alima fa paramini	n di i i de i i	·
12		AP01001	dra dr. dr. m. r	f _e , fili∎i.	
13		-20%	≥ dr _a m i r	Pa aa	
14	d md d/ d m d d/	aa a	Dñ √r	bu u u	
1	, m	\\ -20	∳ . t.t.m ^A	ра, ада	
1	A	№ 103	.elr fl _{eff} m fleft .t	·	P A . A . A
1	'	-2	A G	Pa Aa	

Table 3 — Biopharmaceutical innovative drugs under independent development

No.	Therapeutic area	Drug name/code	Indications	R&D progress in China as at the end of the Reporting Period	R&D progress in other countries as at the end of the Reporting Period
1		m ⁰ ₩ (0)	5 alc _a m r	P A . / A	
2			AA TURELL A.	V. D1	
3			diddd drm da a a am frfff a r ma(5)	Pa a a	
4		m ⁻¹ -PD-1 m ⁻¹ (1)	(// ₂)	Рй й <mark>й</mark>	PA A (/ A
		m ^q	(5.5 T) m ² 1 1	PA A	PA A A ()
		n dr im frakti	am Latt Ma (772)	PA A	
8			4 (72)	P A A . A	
	√ †₁ m∵/		ું કાલા ma()	pa aa	
10		m ^A PD-1 h	▼	P. a. T b. d. d.	
, ,		m ^a v (20) 1	\$ dr _a m.r	ા હોડા લેંગુલ	P.a
12		22 T T T		Pri na a	
13		∀∀ 1 1 1 1 1 1 1 1 1 1 1 1 1 1 1 1 1 1	\$ dr _a m . r	PA . A A	
14		m n n 2 m dr	2- Addres of response to the control of the control	PA, A,A	
1		m 1 -3 m ⁴	5 digm of dam ma	.r.de 1de 1	
1		ma (t 1 a D 3	atra atrakçımı		
1		\(\frac{1}{2}\) \(\frac{1}2\) \(\frac{1}{2}\) \(\frac{1}2\) \(\frac{1}2\) \(\frac{1}2\) \(\frac{1}2\) \(\frac	.D-1		
18	यं प	2- (T 1) P. (T	.0-1		Pa a a
1	Æ dh √m	Mary Mary Property of the second seco	m ^a i	PA AA	
20) dr A	my the state of the	(AAD) Januaryan da	i dr. r. d. ja	
1		ने . / ते ्ती ा ब ा	r प्र तिते ब ा त	A A A A Men	ા તિત, તત
2	m J.J.m. rd	a . A A . A . A . A . A . A . A . A . A	raka, aa, aa rakk jakom (a		dri i d

Management D A dr







Table 4 — License-in innovative drugs

No.	Therapeutic area	Drug name/code	Indications	R&D progress in China as at the end of the Reporting Period
1	ு_்ரு ma∂al/	ति । ति	.tt ^t dr/m dr/m	PA . A A
2	ig mg di A≜ g mg di		ं भारत और वैताल	Pa a a
3		A B July	AR P I	it ∎trit di∰
4	√∰a ^{m . T}	5. A	And y y wa	P.(ମନ୍ମ ଓ ମନ୍ମ ନ୍
		m\x	P /	pa "a "a
	भी भा	P - ⁸ 24		Pa. a.a.
	,β ./ N,m	ત ત	PR r h drim	W DI A
8		AAU U	. r mmrm ^- (-P)	Pa a a
	A dA √m	88.18	413 47 7 (SD-D)	Pa a a
10		Arm A 📲	m d retrimd det r (500)	Pa a a
11	4 '	्तु है तो (बार ते हरते हैं तो)	P may are a say	tolt to de "la
12		002	vv drift ()	Pa a a
13			. r ð (r Ç ð (D)	PA A



Table 5 — Biosimilars under independent development

No.	Therapeutic	Durin name/ande	la diaakiana	R&D progress in China as at
No.	area	Drug name/code	Indications	the end of the Reporting Period
1		m d q q m² dr ▼▼ d q dr. q (04)	74 (/ D1 84
2		m d q q m d q d m (0)		todi todi ji
3		m d	AP (A)	Pa, a,a
4	s∰rd ^m (m d	7,5) d d/m d d d (m)	Pat, at√a
		m d q q -4	## A ma, ra A r ma() A dr m A a r ra a (m)	rodr r A A
		m 1 4 4 ma	√ ¶ (P)	PA A A
		m 1	AA -1 ut m _d (AA)	it drit di 🖟
8		. Ar	DA 👍	W DI A
		m fa ma	DA	⊱ m તુન તુ
10	VV d md d/	m f , ./. ,	Da	W DI A
11	d madr	vv d/P (² m m ² , (0)	DA .I	Pa a .a
12		.ft _∰	Dia 🔭	P A A A
13	0 1	m d a ma k(a caracterista)	m ती ाति और ती	Pa a a
14	A dh √m	m f q m h(q / q . /	ma a r	5 m of a dat





Table 6 — Major drugs approved for launch during the Reporting Period

No.	Name of drugs	Classification of registration	Indications	Remarks
1	. A Da(8 1 g 8 g	7 1 1 1 1 7 1 7 1 7 1 7 1 7 1 7 1 7 1 7	्ता - तबी हो त बी ्ता
2	Jan Jan Bar	Р	▼▼ ^{6,6,6}	
3	m d d gd of gr	d 4 md∎rr		Dir Project
4	ifma i synift old synift 10 i rold syn	1 0 () ⁶ 2)		Di Projet a 11 rote a ore a mar da ra em 25. Da .

¹TobraAccordhe ReoU.S. FS trationj)Note A ottU.S. eher fReporting Period, a




Table 7 — Products won tenders for centralized procurement

No.	Round selected	Name of drugs	Indications	Specifications	Packaging specification	Selected price	Selected quantity ('0.000 3_ //
					(g /g)	(_{VV} &)	('0,000 f
1	4+	malr Ala	alt . t t	m		0.4	2 ,13
2	Ą	in the state of th	D.t. olt oltt	10m		2 .[8	1, 00
3		igr/mg. β	· Y	0.2		.3	2,
4	dr . r. dr	difim, poder ode ga	Talka (0.1	10	1.4	4
		, ddi dim dr. di. 👍	314	0.2 m	10	0.	,3[8
		. Adra 🕌	i i	0.1	100	.02	4,2 1
		વૈત [ે] પ	भिंभी∰सि सीमस्य	40m	1	1 .4	4,
8		a maga	vv dr. dr. r∂∂ dr. ∂.r.	0.1	30	33.	12, 00
	√g dt t⊤dt	Paaa a m	► 1 T maga atrama ► 1 T maga atrama	2m	14	10.80	2,21
10		an and the difference of the second of the s	.1	0.2	0	.03	,3 2
11		AA Wall of Mall of Mall	vv dritter i militalim it	10m	14	1 .2	44
12		m d d d	\$1 4	40m	32	1 .1	, 00
13		m d d	1 2 dA	10m	10	1 . 1	
14	, j r	amD and and an	1. A A dry dr 2. A A Mark dr 2. A A Mark dr 4 A A dry dr 4 A A A A A A A A A A A A A A A A A A	0.	30	20.40	,3 .
1		5.8 1848 4	. A MIA MARA A AI	0.2	30	8 .00	1
1		D Jan de	ी बोटी क्र _व बोट बोट टी बोटबोट . ट	20m	0	8.8 0	2,10
1		Rade demote de 🕌	.1	0.2	100	1 .4	, 🎙 4
18		ବିବିଶାଧ ବି ଧୀ	1m / hm m d f f f f f f f f f f f f f f f f f	0.2	30	3.0	,300
1	A. C. M.	A ⁿ Indi	1. 0m with the first of the fir	0m	14	1 2. 3	3 0











D Adr A












D A dr A










2. Major Operations in the Reporting Period

A. Analysis on Principal Operations

ltems	Amount for the period	Amount for the corresponding period of last year	Period-on-period change
(1 1)	1 ,8 8	13,	20.
A (1 2)	°,111	,21	30.4
Sa a del . 1	4,3	3, 31	10.84
dm 3	1, 0	1,322	13.84
&D 111 (1 3)	1, 2	1,204	2 . 3
A Comment of the Comm	421	428	្1. 4
Wild A state of the state of th	1, 0	1,4 1	i .
	, 2,4 0	, 2,3	, 2. 🖗
v.v., a .a., a.dr. rm a a.d.,	, 0	[*] 8 2	, .e
्रीता । १८२ च्या ते लगे । ते बोते च्याना ते	or a and a	r D Palerr, malm da	त बार ते,







B. Segment and Regional Operations

(1)

_ Im	II ↓ _{▼▼} &

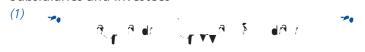
	Prin	cipal operations b	y segments				
By segments	Revenue	Cost of sales	Gross profit margin (%)	Period-on- period change in revenue (%)	Period-on- period change in cost of sales (%)	Period period cha in gross ma	ange
Primi and ref	12,1	,10	8 .0	22.3	3 .04		4.21
vv dr∂dr drm dr∂d∂ (0 2)	2,832	1,480	4.4	.31	13.0		
1.	1,843	1, 11	18.01	3 . 1	33. 2	्री	1.1
						ं पुँ	ď



	Prin	cipal operations	by products	Period-on-		
By products	Revenue	Cost of sales	Gross profit margin (%)	period change in revenue (7) (%)	Period-on- period change in cost of sales (%)	Period-on- period change in gross margin
vv ^d tidt y d in dimm	1, 0	383	. 4	2 .	208.8	3.48
am graf mg mg at	1,41	283	80.00	,1.2	1.80	dr. 18 4.2 f
	2,	1,1 1	.2	4 .30	8.8	e.21
vv ⁶ . College of the ym .	1	43	3.02	, 1 8 .41	, 10.42	dr n 0. 2
	1,024	02	41.21	,1 .	24.3	20.01
Total P. A. dr. am dA.		423	2 .	2 .	28.	0.2
·	Principal o	perations by geo	graphical locatio			
By geographical locations	Revenue	Cost of sales	Gross profit margin (%)	Period-on- period change in revenue (%)		Period-on- period change in gross margin
¥.A. d. dt	11, 🕅	,2	4. 2	18.0	2 .22	
The state of the s	,1 🖗	2,822	4 . 1	2.8	32. 3	2.13
1 1 dr rating dr. r mag and r	m 2.5 m m 2.5 m m 4 dig			/A	dr 1. m dr dr md	2021, T
t m ekte ek			. dr ∖. .r³ dr≱ 0.	•	1 1	a . '`¶ [□] 「
	ित् विक्रमा स्थाप	tm 4.4 4 4 4 4 4 4 4 4 4 4 4 4 4 4 4 4 4	Fram : Politimin Tolt (ar (ar)	m of A	d mg/dr/	from the control of t
1 4 of A 1 cm A A A A A MA of Cm	r dr. r dr.	of a following m	m f dr	ला क्षेत्र का जना जे	a matality	for ^{film} or eld f
1 5 dr. it regr						
ma b qt ta ta ta ta						
1 7 (A (A (A A	. D A	. ndr _{syr} ∂ . dr ∂ i	ું (૧૫) કત <u>ે</u>	. 1	rm m ^q . r. r∎r ्	f 'f ''

D

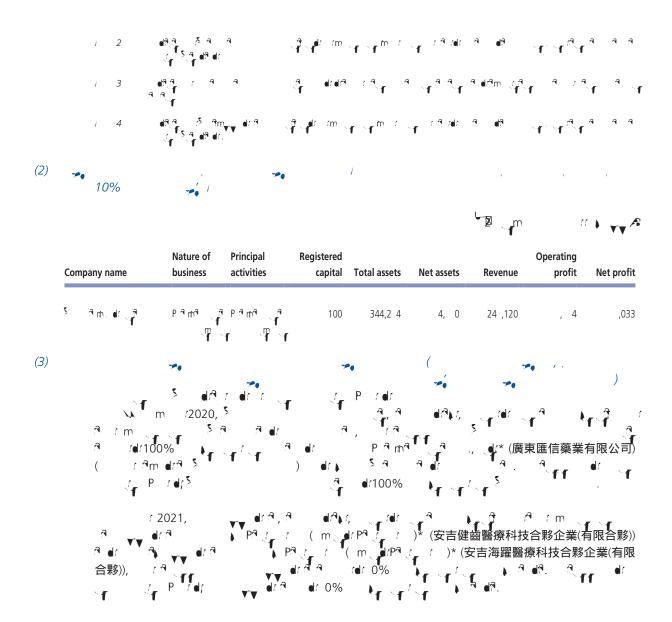
C. Subsidiaries and Investees




				<u> </u>	· Lu	٦	[[]	∀ ▼
Company name	Nature of business	Major products or services	Registered capital	Total assets	Net assets	Revenue	Operating profit	Net profit
A Pama	Pama a f	m d (d f f d draireir m), i D d f f d draireir m), i d D d (d m alr mair), alr d dr d dr d f f f), d /s 5 (m d alr m r	1	,1 2	4,20	2, 1	430	36
ଶ ଶ ନ୍ମାନ୍ୟ	ma a f	(m dr d), d d r dr m dr m dr m dr m dr m dr m dr	4 2	,4 3	3,044	3,343	34	318
તે હોઇ તે જો	Primina a	et oltm,et m _a , t t m tmolt, _{sp}	\u/	8 ,4	,102	1,803	18	4 1
<i>i</i> 8	त्री के बार के व		a a	r A.	Ą	r ^{a a} r		
Sa .	f VV	d ₽. 1						
• •	-			L-	<u>a</u> n	1	!!	vv ^A

				1			▼ ▼
Company name	Nature of business	Major products	Registered capital	Total assets	Net assets	Revenue	Net profit
	Primit in the pr		10	2, 🚱	2,02	14	4
\$ a a	Ma yali	(43	, 30	2,8 1	34	, 3 4
а а а Т	g.Ag. C.	1 1 1	0	3,080	1, 3	00	103
Finh which	AA quy m t	vv dr∂ m √r dr ,m dr∂ dr	\u0.4/	2, 44	2,223	8 11	112
, 1	ding of the state	નાતાત કર્યું તે _{ના} તે તે તે તે તે તે તે તે	lirðm . ॣagt	a .	r A _e	a of	a a _e





D











3. Outlook for Operations in the Second Half of 2021

A. Competition and Development Trends of the Industry




Management











Management











4. Potential Risks


A. Risks in relation to industry policies and system reforms







C. Business and operating risks



Management

D A dr A





D. Management risks



E. Foreign exchange risk




F. Force majeure risks



5. Other Events

A. Shareholding Increase Plan of the Controlling Shareholder

The state of the s



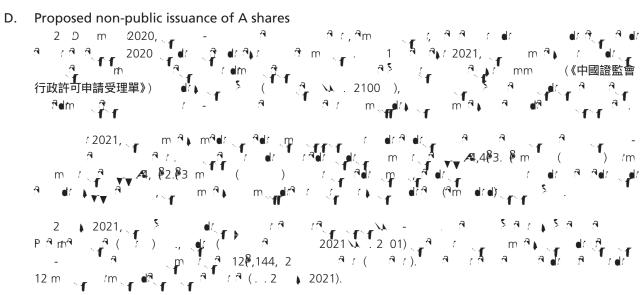
Management

B. The Mandate to Issue Inter-bank Market Debt Financing Instruments




C. The Public Issuance of Corporate Bonds to Qualified Investors





2021 Restricted Share Incentive Scheme





RESULTS AND DIVIDENDS



PURCHASE, SALE OR REDEMPTION OF THE COMPANY'S LISTED SECURITIES




DIRECTORS

Par de la la Pridica Andre la Dirate Diratella

Executive Director

Non-executive Directors

Independent Non-executive Directors




Statutory

D . 1

SUPERVISORS




CHANGE OF INFORMATION OF DIRECTORS AND SUPERVISORS




SHARE INCENTIVE SCHEMES

Gland Pharma Share Option Incentive Scheme



StatutoryD



Participant			Vesting Date (dd-mm-yyyy) ⁽¹⁾	Option share ⁽¹⁾	Exercise period ⁽¹⁾	Outstanding options as at 1 January 2021		the Reporting Period	during the Reporting Period	lapsed during the Reporting Period ⁽²⁾	Outstanding options as at 30 June 2021
			20-11-2020	40%	20-11-2020 2202						
m 🗼	લ વાકહામન	2201	31-3-2021	30%	31-3-2021 2202	1,480, 00	A 42	0	4,3 0	2,100	24,0 0
			31-3-2022	30%	31-3-2022 2202						
1											
(1)		ź.	ar a		t tm film m	m relr	. a .		<u> </u>	A dr	



Statutory

DIRECTORS', SUPERVISORS' AND CHIEF EXECUTIVE'S INTERESTS AND SHORT POSITIONS IN SHARES, UNDERLYING SHARES AND DEBENTURES




(1) Long positions in the Shares, underlying Shares and debentures of the Company

Name of Directors/ chief executive	Сарас	iity	Class of Shares	Number of Shares ⁽¹⁾	percentage of Shares in relevant class of Shares
▼▼	A	1 P	\$ A r \$ A r \$ A r	342,000 () 1 % , 00 () 114.0 ()	0.0 % 0.04% 0.01%
YY A A	Ā	A 1	5 8 /	4 (2,300 ()	0.02%
(1) ()					

Approximate

(2) Long positions in the shares, underlying shares and debentures of the Company's associated corporations (within the meaning of Part XV of the SFO)

Name of Directors/ chief executive	Name of associated corporation	Class of Shares	Сара	acity		Number of Shares ⁽¹⁾	Approximate percentage of Shares in relevant class of Shares
	. (.drā≱r ā.r	A	Ą	. 1	22, 8 ,000 () ⁽²⁾	0.2 %
* *	/m	ાના માનામાં	A	A	. 1	1,4 🎙 ()	0.00%
	. ્રાૃત્ ન	ાના માનામાં	A	a	. 1	40,000 () ⁽³⁾	0.01%
J. J. A. A.	. ્રું ત્ર્ું ત	ાના માનામાં	A	a	. 1	20,0 , 8 00 () ⁽⁴⁾	0.24%
* *	/m	ાના માનામાં	A	a	. 1	2,32 ()	0.00%
₽ P		ાના માનામાં	A	A	. 1	11,2 8 0,000 () ^()	0.13%
* *	. /m	ાના માનામાં	A	a	. 1	88 ()	0.00%
rPa D		ાના માનામાં	A	a	. 1	11,1 0,000 () ^()	0.13%
▼ ▼ / ¹	1 1 1 1 1 1 1 1 1 1 1 1 1 1 1 1 1 1 1	.drA⊾r A.r	Æ	Ą	. 1	11,180,000 ()()	0.13%




Approximate percentage of

INTERESTS AND SHORT POSITIONS OF SUBSTANTIAL SHAREHOLDERS IN SHARES AND UNDERLYING SHARES



Name of Shareholders	Nature of interest	Class of Shares	Number of Shares ⁽¹⁾	Shares in relevant class of Shares
			1, 33, 00() 3, 0, 2 0() ,000,000() ⁽²⁾ 1, 33, 00() ⁽²⁾ 3, 0, 2 0() ⁽³⁾ , 33, 00() ⁽²⁾ 3, 0, 2 0() ⁽³⁾ , 33, 00() ⁽²⁾ 3, 0, 2 0() ⁽³⁾ , 33, 00() ⁽²⁾ 3, 0, 2 0() ⁽³⁾ , 114,0 () 2, 1, 1, ()	12. % 4. % 1.0 % 12. % 4. % 14.0 % 4. % 14.0 % 4. % 14.0 % 4. % 0.01% 0.28%
.1	्रभारत है जो भी है।	1	, 4, 3 (⁵)	1.0 % 1.02%
	<i>₩</i> m	5 19 1	22,04 ,080()	3. %



DIRECTORS' AND SUPERVISORS' RIGHTS TO ACQUIRE SHARES OR DEBENTURES




StatutoryD

MODEL CODE FOR SECURITIES TRANSACTIONS

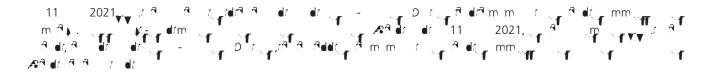


COMPLIANCE WITH THE CG CODE



Statutory D

REVIEW OF INTERIM RESULTS AND INTERIM REPORT BY THE AUDIT COMMITTEE






		For the six m	une
	1	2021 RMB'000 (Unaudited)	2020 (2020 (2020)
REVENUE		16,877,537 (8,110,878)	13, ,1 (,21 ,8 2)
		8,766,659	, 4 ,30
A district of the control of the con	8	141,714 (4,356,975) (1,505,057) (1,561,885) (14,804) 1,645,255 (338,367) 116,605 (420,725)	1 (0,42 (3, 31,0) (1,322,23) (1,204,42) (42,) 03, 22 (2,13 (42,) 43 (42,) (42,
Sar Made	,	(93,817) 925,626	(4 , §) §, 4
PROFIT BEFORE TAX		3,304,229	2,301, 88
. m 👣	10	(550,647)	(3 2,0 1)
PROFIT FOR THE PERIOD		2,753,582	1, 0 , 0
M 4 4 4 4 4 4 4 4 4 4 4 4 4 4 4 4 4 4 4		2,482,373 271,209	1, 14, 10 1 4,8
		2,753,582	1, 0 , 0
EARNINGS PER SHARE ATTRIBUTABLE TO ORDINARY EQUITY HOLDERS OF THE PARENT	12	RMB0.97 Yuan	- - vv 20 / 3
D all		RMB0.97 Yuan	∀∀ ∕⁰.

Interim Condensed Consolidated F , he is m

F $_{\bullet}$ he $_{\bullet}$ m $_{\bullet}$ h $_{\odot}$ e ded 30 J e 2021





		30 June 2021	31 D m . r 2020
	1	RMB'000 (Unaudited)	(d(d)
NON-CURRENT ASSETS			
P. C. Mar. A. A. A. M.	13	11,986,909 2,574,667	12, , 3 2, ,402 8, ,24
चिं _च ी विचा ,		8,622,217 9,730,364 349,077	, ,24 , ,41 3 <mark>8</mark> 1,1
		22,447,860 6,243	21,8 0,
		1,459,128 232,984	1,4 0, 244, 3
		1,807,055	1,083, 24
_ f # f		59,216,504	8 , 44,320
CURRENT ASSETS			
	14	5,485,618 6,028,237	,1 2, 6 00 4, 6 0 ,0
Profit me to		3,462,140 3,267,854 472,998	2, 4,1 1, 0,0 2 8 , 88 1
Description of the second of t		10,489,133	, 1,802
ी <i>ा</i> भै भ		29,205,980	2 ,084,803
CURRENT LIABILITIES			-
The control of the co	1	3,745,584 6,582,248	3,2 % ,021 , , 4
	1	15,852,411 140,052	14,488, 4 1 1,084
		1,447,288 389,670	1,020,30 32 ,42
of all of the		28,157,253	24,8 2,3 3
NET CURRENT ASSETS		1,048,727	212,4 0
TOTAL ASSETS LESS CURRENT LIABILITIES		60,265,231	8 , , 0



	í	30 June 2021 RMB'000 (Unaudited)	31 D m r 2020 (d(d)
NON-CURRENT LIABILITIES		_	
	1	8,513,509	8 ,4 , 8
		706,945	2 ,2 1
D troit m		2,935,378	2,8 2,
D treit m		506,250	4 <mark>8</mark> 2,201
A Company of the comp		277,854	2 ,488
ं ते ते 'त		285,708	121, 12
ुक्त - ा भूके भूक		13,225,644	12,82 ,3 4
Net assets		47,039,587	4 , 2 ,3
EQUITY			
Equity attributable to owners of the parent			
. જાતમાં તુ		2,562,899	2, 2,8
		35,241,150	34,3 , 48
		37,804,049	3 , 38, 4
Non-controlling interests		9,235,538	8, 88, 4
Total equity		47,039,587	4 , 2 ,3





Attributable	to owners of	the parent
--------------	--------------	------------

	Share capital RMB'000	Share premium RMB'000	Fair value reserve RMB'000	Statutory surplus reserve RMB'000	Other reserve RMB'000	Exchange fluctuation reserve RMB'000	Retained profits RMB'000	Total RMB'000	Non- controlling interests RMB'000	Total equity RMB'000
Profession (Profession Profession	2,562,899 —	11,385,162* —	139,710* —	2,728,604* —	3,888,329* —	(1,061,719)* —	17,295,662* 2,482,373	36,938,647 2,482,373	8,988,749 271,209	45,927,396 2,753,582
and the ment of th	-		2,698					2,698	1,722	4,420
	_		64,833					64,833		64,833
<u>्र</u> भे भ	_					(164,832)		(164,832)	(36,880)	(201,712)
gemet meteratur	_		67,531			(164,832)	2,482,373	2,385,072	236,051	2,621,123
પ ંહ્યું પંપ	_				(460,551)			(460,551)	(67,129) 9,600	(527,680)
g m g dar	_	_	_	_	_	_	_	_	169,710	9,600 169,710
444	_				9,104			9,104	37,128	46,232
Dada am - 1 di dii	-				(17,557)			(17,557)		(17,557)
The state of the s	-								35,420	35,420
dP 1 → T	_								(65,723)	(65,723)
D A dA r	_			(2,449)			2,449		(175,821)	(175,821)
and the second of the second o	_								58,179	58,179
\$81 8 A - 18 m 1	_				6,469			6,469	(4,166)	2,303
m d draft g dat d dat d dat (_				45,862 —		— (1,102,997)	45,862 (1,102,997)	13,540 —	59,402 (1,102,997)
							(1/102/337/	(1,102,331)		(1/102/337)
30 202172 4 (4)	2,562,899	11,385,162*	207,241*	2,726,155*	3,471,656*	(1,226,551)*	18,677,487*	37,804,049	9,235,538	47,039,587
* The material	ما ^{يي} ۽ ما	(f . f	▼▼ ⁸ ,24	1,1 0,000 (31 D m	2020 ▼▼	№ 4,3 , 4€	3,000) f	di ^R , †	e ^{li (†} ra ^m)ar



_				<u>त</u> ी प	1 4 8	. T				
	VV 4000	îm m	61.16 1.1. 0000 N	**************************************	, `¶, ' ▼▼ A000	A 2 2 2 2 3 2 3 3 3 4 3 3 3 3 3 3 4 3 3 3 3 3 3 3 3 3 3	AA \\ \delta \\	Ty And	A 2000	√ A 0000
1 d dyr2020 (dr.d) The result of the resul	2, 2,8	11,3% ,1 2*	(3 , 4)*	2, 23, *	8 ,3 *	(420, (420, 4))*	14, 1 ,3 8 * 1, 14, 10	31, ⁸ 31,1 1, 14, 10	,31 ,14 1 4,8	3 ,14 ,32 1, 0 , 0
of a combined by the combined			3,81					3,81	(8)	3, 1
Sali im i m			,8 1					,8 1		,8 1
्री का अपने किया है। 						(1 4,8 3)		(1 4,8 3)	(100, 3)	(2 , 0)
of maramata in a formation of the contraction of t			100, 10			(1 4,8 3)	1, 14, 10	1, 0, 4	4,0 3	1, 4, 40
					1 , 0			1 , 0	(21,2 1)	(3 1, (4)
malar a ala aria da a a a a a a a a a a a a a a a a a					((4) (2,433)			(⁸ 4) (2,433)	2	(22) (2,433)
The man and the state of the st									24,4	24,4
The state of the s									(241, 21) 1 2, 4	(241, 21) 1 2, 4
					,34			,34	(18,3)	(13,010) ^e m

Interim Condensed Consolidated



	For the six m	
1	2021 RMB'000 (Unaudited)	2020 2 000 (2 1 1 1)
ति ति utr. tm ति q	2,094,337 (387,696)	1, 2 % , 2 (4 ,32 %)
with the state of	1,706,641	1,4 1,2
CASH FLOWS FROM INVESTING ACTIVITIES Production of the control of	(2,286,070) (21,391) (100,172) (191,752) 537,242 80,764 237,609 61,154 8,009 — 18,421 (12,392) — (819,125) 37,959	(1, 04,14%) (%,400) (1 2,431) (43 , 0) 1 1, 1 4 4,44 , 1 1%, 1% 1, 0% ,43 3, 4 0,22% (0,13%) (42,3%3)
	(2,449,744)	(2,3 (6, 33)

Interim Condensed Consolidated


F he is m he ded 30 J e 2021

For the six months ended 30 June

	30 Ju	ıne
	2021	2020
	RMB'000	~ ~ 0000
	(Unaudited)	
CASH FLOWS FROM FINANCING ACTIVITIES	_	
W A A A CITYTIES	14,330,459	, 8,841
am and a drag rout	(12,723,895)	(4, 3 ,
	(419,549)	(441, 3)
	(68,914)	(, 43)
and the state of t	251,362	1,2 3
rajir a rajir	_	(2 , 24)
D बार बार ते बार इस है । वार स्थापन	(69,024)	(1 4,183)
	(530,770)	(, 1)
Wight the first the second sec	769,669	8 2 , 03
VA PA /(at PA) A A at A A	26,566	(0, 33)
a a dra a a Pirdr	7,324,881	8,2 8 4,3 1
A Related to the second of the	(103,270)	(1 ,4 3)
	, , , , , ,	
तित्वाति ति ्त्रुवा ु Piran	7,248,177	- 8 ,1 , 4
ति ति चौरति । ति ्ति चौर ् P. r चौर	7,246,177	T,1 , 4
Analysis of balances of cash and cash equivalents:	_ \	
a and an and an	10 490 133	0.41
ति ते बोर ते तिते ति क्षार ्कृ P. r बोर Palvalr ते तिते ति बोर्क्क बोर ्कृता ते क्षात् कृति	10,489,133	, 0,41
m to the transfer of the trans	(3,240,956)	(1, 3,4 1)
m / f / m / m	(3,240,330)	
	7.240	8.4
ति ति बोरति । ति ्र्यूनि बोर ्र्यू P. r बोर	7,248,77	8 ,1 , 4



1. CORPORATE AND GROUP INFORMATION



2. BASIS OF PREPARATION




3. CHANGES IN ACCOUNTING POLICIES AND DISCLOSURES






3. CHANGES IN ACCOUNTING POLICIES AND DISCLOSURES (Continued)



OPERATING SEGMENT INFORMATION





4. OPERATING SEGMENT INFORMATION (Continued)

Six months ended 30 June 2021 (unaudited)

	Pharmaceutical manufacturing RMB'000	Medical devices and medical diagnosis RMB'000	Healthcare Service RMB'000	Pharmaceutical distribution and retail RMB'000	Other business operations RMB'000	Eliminations RMB'000	Total RMB'000
Segment revenue	12,179,257 13,233	2,832,211 17,779	1,843,434 20,501		22,635 12,639	— (64,152)	16,877,537 —
्ते ।	12,192,490	2,849,990	1,863,935		35,274	(64,152)	16,877,537
Segment results*	1,352,891 102,012 201,990 85,180 (80,436) (35,582)	434,099 14,123 2,283 16,516 (13,698) (34,764)	(19,393) 15,428 87,416 14,508 (25,545) (12,181)		9,266 7,430 262,270 1,698 (5,312) (258,830)	(23,352) — (111,725) (14,636) 21,894 —	1,753,511 138,993 442,234 103,266 (103,097) (341,357)
	(93,805) 35,707	— 90,143	 (28,178)	— 896,991	(12) (69,037)		(93,817) 925,626
The state of the s							478,870
Prof.) ra	1,567,957 (311,399)	508,702 (54,486)	32,055 (47,288)	896,991 —	(52,527) (2)	(127,819) —	3,304,229 (413,175) (137,472)
Profes (refr	1,256,558	454,216	(15,233)	896,991	(52,529)	(127,819)	2,753,582
Segment assets:	46,659,269	8,322,272	9,898,810	15,355,639	4,458,138	(2,668,056)	82,026,072
AND A CANA CA	342,929 2,273,758	 555,078	 1,589,874	 15,355,639	6,148 2,673,511		349,077 22,447,860 6,396,412
3.3 Y							88,422,484
Segment liabilities:	17,422,127	2,202,799	2,555,456		710,137	(10,426,621)	12,463,898 28,918,999
3 3 4							41,382,897
Other segment information:	643,074	123,971	157,392		21,010		945,447
	(1,288) 1,323,129	25,438 137,508	7,872 477,910	=	190,114 102,565	Ξ	222,136 2,041,112
	m of the state of	er en		**************************************	, delm ্নু ir. rdelrdelr		dr. r ft. r ft. dr drdr . r ⊊


4. OPERATING SEGMENT INFORMATION (Continued)

Six months ended 30 June 2020 (unaudited)

	Pama a and and and and and and and and and	VVar d drm dr d dd vv ≠0000	¹ 51, ¹ √√ A000	Pama a alimita alimita Anob	T 1	m ³ √√√000	~ √ ×000€
Segment revenue	, 2,0 4 ⁸ ,2 4	2, 3 %,8% 4 , 10	1,3 ,01 4, 00		1 ,1 ⁸ ,2 0	(10 , 4)	13, ,1
4	10,000,3 0	2, 🎉 ,4	1,3 3, 1		23,44	(10 , 4)	13, ,1
Segment results*	1,11 , 13 13 , 3 1 , 04 ,12 (1,3 3) 2 , 0	0 , 4 10, 1 14,210 10,34 (14,12) (,433)	31,3 3 1 , 10 3,3 3 1 , 31 (1 ,40) (,2)		(4,2 ²) 1, 2,233 1 ² (, ²) (22,0 2)	(1 ,02) 30 (,2 1) 2 ,1 0	1, 33,31 1 , 13 4 0, 0 (2,304) (,1)
A A A A A A A A A A A A A A A A A A A	(4 , 44) 32, ⁸ 1	24,021	(31,134)	24,041	(<mark>8</mark> 14) (0, 4)		(4 , 8) 8 , 4
m, Tra , a Tage							(4,)
P. C. T. T.	1,42 % ,20 % (313,433)	4 ,31 (, 2)	14,3 (12, 8 4)	24,041	20 <mark>8</mark> , 00 (23)	1,883	2,301, % (3 2,0 % 1)
P. C. of Colo	1,114,	433, 0	1, 13	24,041	20%,3 1	1,883	1, 0 , 0
Segment assets:	41,04 ,332	€ ,2 2,3	,812, 81	13,8 , 0	4,2 1,314	(1, (3,1)	, 8,40
i. ®A Ayda y	34 ,4 4 2,24 % , % 1	1,102, 0	1, 24,2%3	13,8 , 0	, 30 2, 8 ,201		3 ,204 21, 12,444 4, 44,4
ी प							6 0,112, 6
Segment liabilities:	18, 4,1	1, 3 , 🖗 0	2,22 ,824		3 8 ,141	(,3 0,02(8)	13,83 ,8 2 ,4 ,1
1 ° 1							40,314,0
Other segment information:	0, (32,2 1) 1,30 ,44	,1 0 4 , 8	133, 01 2,3 3 ,88		1 ,1 22,04 ⁸ 4 , 3		⁶ 3 ,2 41, ⁶ 4 ⁶ 1, ⁶ 12,2 0
				તેત			rrêrêd drdr r _e



5. REVENUE



Medical

Disaggregated revenue information for revenue from contracts with customer

For the six months ended 30 June 2021 (unaudited)

Segments	Pharmaceutical manufacturing RMB'000	devices and medical diagnosis RMB'000	Healthcare service RMB'000	Other business operations RMB'000	Total RMB'000
Types of goods or services					
SA MAIN ME	11,733,205	2,742,001	37,479	_	14,512,685
dr. r	414,422	76,259	1,804,041	11,459	2,306,181
Sa ma a	30,599	13,951	612	· –	45,162
The same of the same of	12,178,226	2,832,211	1,842,132	11,459	16,864,028
Geographical markets	0.174.004	4 222 472	4 0 4 0 4 0 0	40.040	44.555.040
	8,474,661	1,339,179	1,842,132	10,040	11,666,012
The other	3,703,565	1,493,032		1,419	5,198,016
office of the company	12,178,226	2,832,211	1,842,132	11,459	16,864,028
Timing of revenue recognition					
m fillering fille	11,763,804	2,755,952	38,091	_	14,557,847
E TO THE	297,157	13,239	1,804,041	11,459	2,125,896
Err Friedrick m	117,265	63,020	_	_	180,285
ger m grana amir	12,178,226	2,832,211	1,842,132	11,459	16,864,028

REVENUE (Continued) **5**.

Disaggregated revenue information for revenue from contracts with customers (Continued)

For the six months ended 30 June 2020 (unaudited)

5 m 4	P d md d dooo	eline e	** ₩000	ा ं े • ∀∀ A000	
Types of goods or services So refr of r refr So mo f		2,421, ⁶ 61 1 ⁶ 6, 01 1 ⁶ 6,014	2 , ⁸ 0 1,331,14	3, 2	12,0 6,6 11 1, 6 1 ,20 6 ,3
Ar m Ar min	, 1,242	2, 38,4	1,3 , 4	3, 2	13, 1,41
Geographical markets ▼▼ 1 11 11 11 11 11 11 11 11 11 11 11 11		1,32 ,2 1,311,201	1,3 , 4	2, 6 04 22	, ⁸ 80,242 4,0 1,1
the state of the s	, 1,242	2, 38,4	1,3 , 4	3, 2	13, 1,41
Timing of revenue recognition		2,43 , 8 1 ,0 31, 44		3, 2	12,134,210 1, 1 8 ,001 ,20
of the state of th	, 1,242	2, 38,4	1,3 , 4	3, 2	13, 1,41



6. OTHER INCOME

	For the six months ended 30 June	
	2021 RMB'000 (Unaudited)	2020 (2)
The state of the s	8,009 132,660 1,045	20,3 1 1 8 ,3 1, 1
	141,714	180,42

7. OTHER GAINS

	For the six m	For the six months ended	
	30 J	une	
	2021	2020	
	RMB'000	 A 000	
	(Unaudited)		
્યું જાતા તે	279,501	,20	
	1,182,759	23,3 4	
	47,549	41 , 0	
the state of the s	78,995		
No. 1	56,451	,311	
	1,645,255	03, 22	

8. FINANCE COSTS

	For the six months ended	
	30 Ju	ıne
	2021	2020
	RMB'000	~~ ~ 0000
	(Unaudited)	
الله الله الله الله الله الله الله الله	413,098	42 , 🎙
	14,841	12,188
	(7,214)	(,)
and the second s	420,725	42 ,8 8


9. PROFIT BEFORE TAX



	For the six months ended	
	30 Ju	une
	2021	2020
	RMB'000	4 000
	(Unaudited)	
r _ d r	6,433,620	4, 32, 00
and the state of t	1,677,258	1,282, 2
` 1		
Ed (dr D. 1. gr. E. 1. red dr gr. m. edg.) See red dr gr. fd gr. m. edg.)	3,070,335	2,4 🖗,2
Di dri grija dr	180,142	,4 3
	101,061	- 8 3,
કિલ્લ dr n m ે	39,619	3, 1
	39,019	
	3,391,157	2, 👂,0 1
ति र ती a ltalt m		
	1,494,528	- 1.1 /
in the option of the same of t	1,434,320	1,1 , 4
Dita it in the graph of the control	21,673	12, 3
Diffy of Market Market	564,429	4 0, 4
Dart Care Commence	101,351	1,0
m that the state of the state o	279,667	2 4,24
Direction of the second of the	16,953	(1)
1	45.022	40.0
`1 `1	15,022	40,0
m d m	(218)	2, 🖁
	190,379	(22.2.4)
	(1,182,759)	(23,3 4)
	(47,549)	(41 , 08)
	(41,939)	(, 1)
	10,166	(1, 21)
1 1		



10. INCOME TAX




	For the six me	For the six months ended	
	30 Ju	ıne	
	2021	2020	
	RMB'000	4 000	
	(Unaudited)		
SH 🚅	451,937	4 ,32	
D trat	98,710	(,24)	
Soft for the state of the soft	550,647	3 2,081	

11. DIVIDENDS



12. EARNINGS PER SHARE ATTRIBUTABLE TO ORDINARY EQUITY HOLDERS OF THE PARENT



	2021 RMB'000 (unaudited)	2020 (7 ()
Earnings Profit of drawn was drawn and the second of the s	2,482,373	1, 14, 10
Production of the drawn of the	2,482,373	1, 14, 10

For the six months ended 30 June 2021 2020 (unaudited) (1 dr.) Shares 2,562,898,545 2, 2,8 8, 4

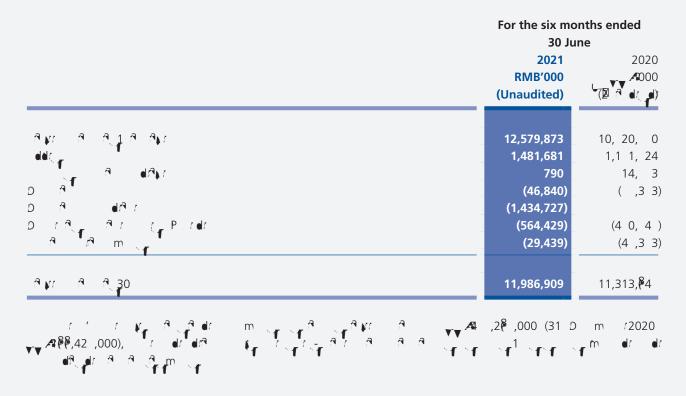
Number of shares

d/ d/30

2021.




13. PROPERTY, PLANT AND EQUIPMENT



14. TRADE AND BILLS RECEIVABLES



14. TRADE AND BILLS RECEIVABLES (Continued)




15. TRADE AND BILLS PAYABLES

	30 June 2021 RMB'000 (Unaudited)	31 D m f 2020
	3,208,429 537,155	2, 42,0 1 34 , 30
	3,745,584	3,2%,021
क्षांच्या अस्त का _ ा _ का क्षांचा क्रका चा क	-m m	




15. TRADE AND BILLS PAYABLES (Continued)




16. INTEREST-BEARING BANK AND OTHER BORROWINGS

		2021	2020
		RMB'000	4 000
W.	(Uı	naudited)	(d(d)
A (1)			
∑ reli		1,302,115	1,0 4, 31
	1	6,335,918	1 ,24 ,8 3
	1	7,638,033	1 ,344, 24
$\sum_{i} r_{i} = \sum_{i} m_{i} m_{i} r_{i} + \frac{1}{2} \frac{1}$		1,500,000	
$\sum_{i=1}^{\infty} \int_{\mathbb{R}^{n}} \int_{\mathbb{R}^{n}} dt \qquad mm \cdot t^{\frac{n}{2}} \int_{\mathbb{R}^{n}} dt \qquad (2)$		5,227,887	, 20,10
Ĝ	2.	4,365,920	22, 4, 31
	(1	5,852,411)	(14,488, 4
W = will start the		8,513,509	8 ,4 , 8

16. INTEREST-BEARING BANK AND OTHER BORROWINGS (Continued)



(1) Bank loans



Super Short-term Commercial Paper






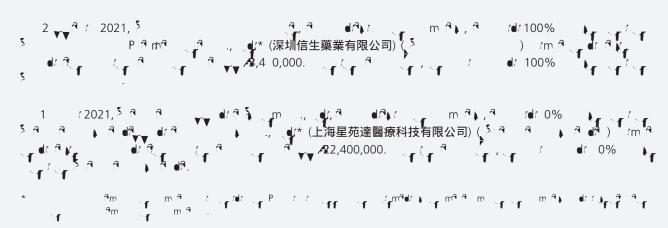
16. INTEREST-BEARING BANK AND OTHER BORROWINGS (Continued)

()

(3) Corporate bonds



17. BUSINESS COMBINATION




17. BUSINESS COMBINATION (Continued)

g at the state of a state of the state of th	t d tñ	Fair value recognised on acquisition
Propagation management of the propagation of the pr	13	0 34,30 ,34 ⁸ ,0 (4, 41) (,4 2)
The state of the s		3 ,4 0 (, 00) 2 ,8 0
Seq. dr.h. dr.ft.		2 ,6 0
ति तो अप		~ 0000 ~ (∑
त बात् तिबा ति तबात ति _व ि । स्बा		(12, 0)
Pfilm : 라마다 레마카 레마카 레마카 2020		(1, 40)
was dependent of the state of t		(21,3 1)

30.1 e 2021


17. BUSINESS COMBINATION (Continued)



18. DISPOSAL OF SUBSIDIARIES



18. DISPOSAL OF SUBSIDIARIES (Continued)

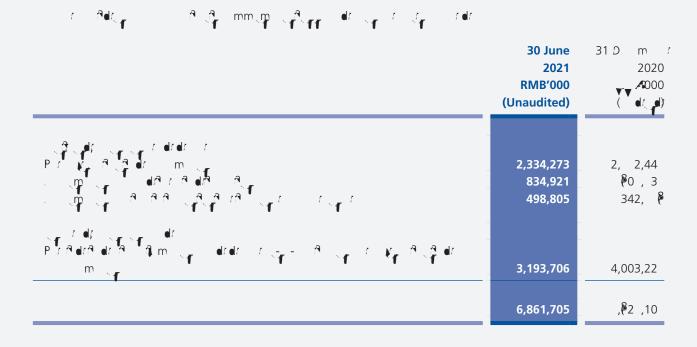




18. DISPOSAL OF SUBSIDIARIES (Continued)

^{ति} ले भाग	THE RESIDENCE TO SECTION OF SECTION SE		r dala di		ति ति बोरति । ति भूता । भूत भूता बोर	Part of the Part o	dA / A
			▼▼ ∕£000				
d quy			11,120				
a a dita da di	d i		34 , 3 (10 ⁸ ,0 ⁸ 4)				
	A y	Spring of the second	23 , 0				

19. COMMITMENTS



20. RELATED PARTY TRANSACTIONS


(a) Sales of pharmaceutical products and services

RMB'000 (Unaudited) 5		For the six mo	
2,436 3,436		RMB'000	
188,33 5	ን ብ m . r ,	1,809,891	1,3 , 32
5 a a a a a a a a a a a a a a a a a a a			
5,139 (184) (184) (184) (184) (18486) 2,039 3 2,030 14 3 Pama a Fama a	_		
5,139 (184)	5 2 4 102		
2,436 2,039 3 2,030 14 3 P3 m3		5,139	
2,436 2,039 3 2,030 14 3 P3 m3	$\partial = \partial + \partial \zeta_{\mu} \partial \tau_{\nu} d\tau_{\mu} d\tau_{$		
2,030 14 1,251 1, 1,2		2,436	
1, 251 1, 5 a a a Pama a 5 a dr D m dr (284) 5 a a Da dra ma a 5 a dr D m dr (671 40) 5 a a Da dra ma a 6 (184) 5 a a Da dra ma a 6 (184) 5 a a Da dra ma a 6 (184) 5 a a ma ma ma (184) 5 a a ma ma ma (184) 6 13 6 14 7 184) 6 15 7 184) 7 184) 7 184) 8 184 8 185 8 186 187 184 8 185 8 186 187 184 8 185 8 186 187 184 8 185 8 186 187 184 8 185 8 186 187 184 8 185 8 186 187 184 8 185 8 186 187 184 8 185 8 186 187 187 187 187 8 185 8 186 187 187 187 8 185 8 186 187 187 8 185 8 186 187 187 8 185 8 186 187 187 8 186 187 8 185 8 186 187 8 1	لا درياري (18486) ما الله الله الله الله الله الله الله ا	2,039	3
5 A A P A M A S A M D M M G G G G G G G G G G G G G G G G		2,030	14
(2 & 4) 5 1 1 D 10		1,251	1,
5 a a D'a dra (m , dr (1&4) (3&4&10&16) (252 (), a dr m a P dr (4&1) (4&1) (4&1) (4&1) (4&1) (4&1) (4&2) (4&1) (4&2) (4&2) () (4&2) (4&2) () (4&2) (4&2) () (4&2) (4&2) () (4&2) (4	FAA A PAMA JAF AUR ID M JUR		
252 8, 148 4,31 5 1 1 1 1 1 1 1 1 1 1 1 1 1 1 1 1 1 1		671	40
148 4,31 148 4,31 148 4,31 148 4,31 148 4,31 148 4,41 15 6 7 7 8 7 8 7 8 7 8 7 8 7 8 7 8 7 8 7 8			
\$ \text{A } \text{P } \text{A } \tex	. ्रालें ने m ्रांटी dr. व्यवस्था (3 & 4 & 10 & 16)		
26 13 11 m ² m ² m ³			
10 m 3 L 3 m (5 3 3) lt (4 8 7) 19 6 (8 8 8 8 8 8 8 8 8 8 8 8 8 8 8 8 8 8			
6 (8) 6 1 6 1 6 1 7 1 1 1 1 1 1 1 1 1 1 1 1 1 1 1 1 1 1	, , , , , , , , , , , , , , , , , , , ,		
6 1 2			
2 1 1 1 4 42 5 2 1 1 1 4 3 3 3 3 3 3 3 - 2 8 6 0 0 0 0 0 - 0<	- \ \ \ \ \ \ \ \ \ \ \ \ \ \ \ \ \ \ \		
3 3 3 3 3 5 1 6 (184) — 2, 6 6 7 6 7 7 7 8 7 8 7 8 7 8 7 8 7 8 7 8			
2, 8 2, 8 2, 8 3, 0 a Da 3, 4 a da 4, 1 (4&1) 5 a a a da 4, 1 (1&4) 5 a a a da 4, 1 (1&4) 1, 12 5 a a a a da 5, 1 (1&4) 1, 12 1,2 2			
2, 7 2 D D D D D D D D D D D D D D D D D D D	`1	3	
5 8 8 9 478 D m ., dr (2 & 4 & 17) = - 1, 12 588 db & m dr 8, (1 & 4) = - 1,2 2	10(4)	_	
588 & m dr 8, (1 & 4)		_	
	D III 2 4 4 17/		
2,159,035 1, 2, 8	^`` ``	_	1,2_2
2,159,035 1, 2, 8			
		2,159,035	1, 2, 🕅



20. RELATED PARTY TRANSACTIONS (Continued)

(b) Purchase of pharmaceutical products and services



20. RELATED PARTY TRANSACTIONS (Continued)

(c) Leasing and property management services (Continued)

	For the six months ended 30 June	
	2021	2020
	RMB'000	~ 0000
As lessee	(Unaudited)	
DAAAPI (5&1) SA AAPI (7 P(5&1)	5,242 114	2, 2
5a aapr (5&)	41	43
	5,397	3,112
	For the six mo	onths ended
	30 Ju	ine
	2021	2020
	RMB'000	√√√0 000
Property management services	(Unaudited)	
. ्रांग्री m ्रांगी बार्ज बीते (3 & 5 & 14 & 16)	6,818	, 04

(d) Loans from/to a related parties




Deposits in Fosun Finance	RMB'000 (Unaudited)	2020 (d (d)
[↑] (3 & 16)	965,024	44 , 0



20. RELATED PARTY TRANSACTIONS (Continued)

(d) Loans from/to related parties (Continued)




(e) Interest income from/interest expense to related parties

	Six months er	nded 30 June
	2021	2020
	RMB'000	 ~ 000
Interest income	(Unaudited)	
, A ↑ , ↓ (2)	4,678	4, 0
d (3 & 16)	4,560	3,3 🖗
રિવૃત્તા નાત વૃદ્ધ ભ (1)	182	
\(\lambda_{\text{\tin}\text{\tinte\tint{\text{\tinit}\\ \text{\tin}\tint{\text{\text{\text{\text{\text{\text{\text{\text{\text{\texi}\tint{\text{\text{\text{\text{\text{\text{\text{\text{\texi}\tint{\text{\text{\texitile\texi{\text{\texi}\text{\text{\text{\texi}\tint{\text{\texi}\text{\texi}\text{\text{\text{\texi}\tex{\text{\text{\texi{\texi{\texi{\texi{\texi}\texit{\texi{\t	112	1 0
	9,532	8 ,224

20. RELATED PARTY TRANSACTIONS (Continued)

(e) Interest income from/interest expense to related parties (continued)



Six months ended 30 June

2021 2020 A000 (2 1 d(d)) RMB'000 (Unaudited) Interest expense 1,0 8 3 & 16) 1,432

- (1)
- The state of the s
- . The state of th
- and the graph of the man the second of the second
- ()







20. RELATED PARTY TRANSACTIONS (Continued)

(e) Interest income from/interest expense to related parties (continued)



(f) Compensation of key management personnel of the Group

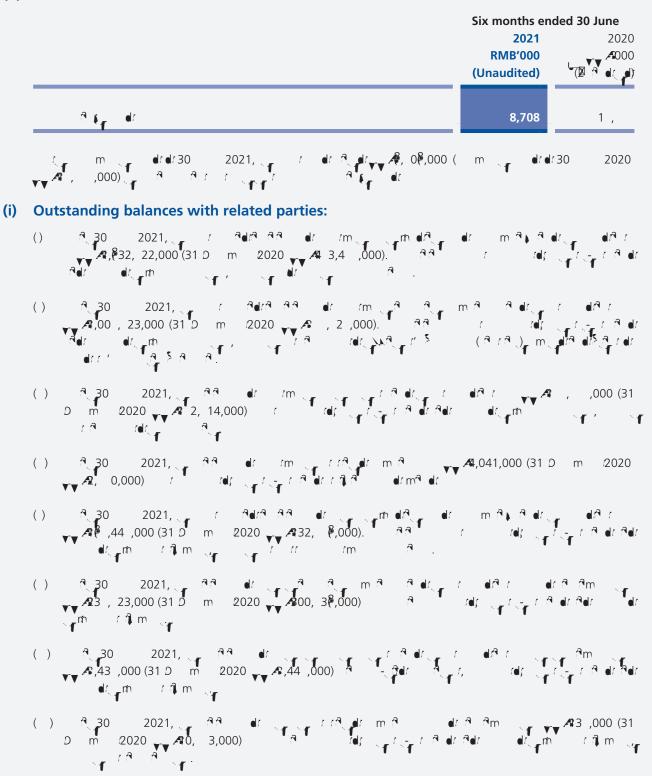
	Six months ended 30 June	
	2021	2020
	RMB'000	~ 0000
	(Unaudited)	
Prima ragilir Saaria a a a ar	49,724	0,0 1
्रिक्षा, ता ता ता र्या 📜 🔐	17,451	1 ,410
P m	526	243
	67,701	, 04

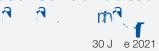
(g) Guarantees

	Guarantee amount	Start date	End date	Fulfilled or not
	10 ⁸ , 2,000 43, 0 ,000	2021/ /22 2021/ /1	2021/12/2 2021/12/2	" '4 " '4
e to a r dr drdr30 2021,	m d l d	., dra dr m dra		Ent the file

20. RELATED PARTY TRANSACTIONS (Continued)

(h) Donations



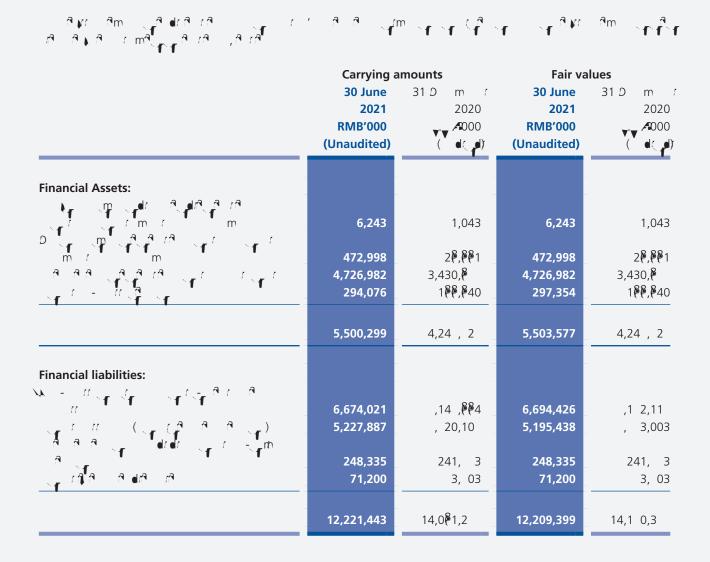


20. RELATED PARTY TRANSACTIONS (Continued)


(i) Outstanding balances with related parties: (Continued)



21. FAIR VALUE AND FAIR VALUE HIERARCHY OF FINANCIAL INSTRUMENTS



21. FAIR VALUE AND FAIR VALUE HIERARCHY OF FINANCIAL INSTRUMENTS (Continued)



Unobservable inputs for Level 3 assets



Fair value measurement using



21. FAIR VALUE AND FAIR VALUE HIERARCHY OF FINANCIAL INSTRUMENTS (Continued)

Unobservable inputs for Level 3 liabilities



Fair value hierarchy



Assets measured at fair value:

30 2021(4)

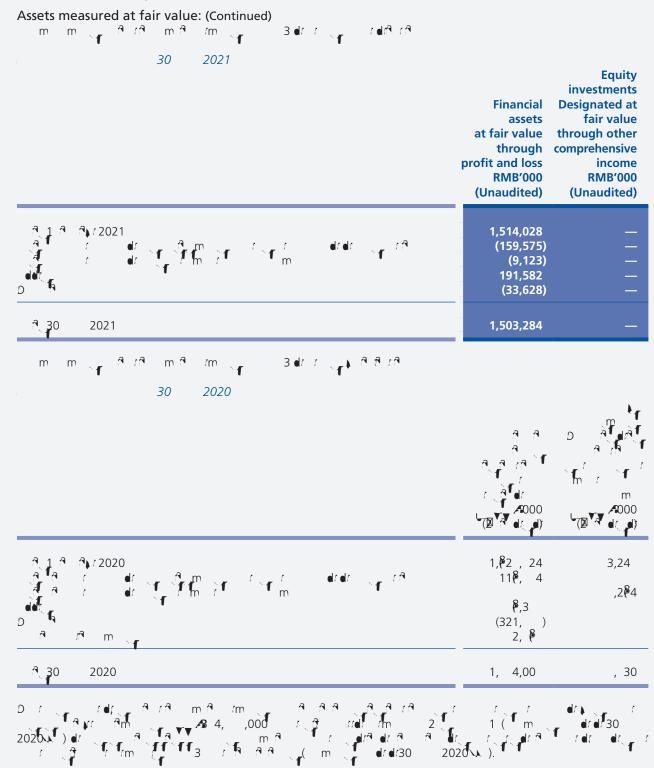
Quoted prices in active markets (Level 1) RMB'000	Significant observable inputs (Level 2) RMB'000	Significant unobservable inputs (Level 3) RMB'000	Total RMB'000
3,017,461	206,237	1,503,284	4,726,982
_	6,243	-	6,243
_	472,998	_	472,998
3,017,461	685,478	1,503,284	5,206,223

31 2020 ()

	ma / (1) 2000	(2)	(3) (3) VV A0000	√ ∕∞000
	1,21 ,4 1	01,3	1, 14,02	3,430,
		1,043		1,043
mark of the mark o		28,881		28,881
	1,21 ,4 1	1,331,310	1, 14,02	4,0 0, 8

21. FAIR VALUE AND FAIR VALUE HIERARCHY OF FINANCIAL INSTRUMENTS (Continued)

Fair value hierarchy (Continued)





21. FAIR VALUE AND FAIR VALUE HIERARCHY OF FINANCIAL INSTRUMENTS (Continued)

Fair value hierarchy (Continued)

Liabilities measured at fair value: 30 2021 (☑)

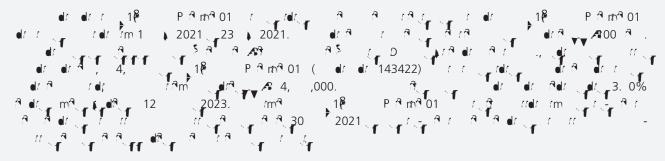
			Quoted prices in active Markets (Level 1) RMB'000	Fair value meas Significant observable inputs (Level 2) RMB'000	urement using Significant unobservable inputs (Level 3) RMB'000	Total RMB'000
m A	atrate of the	P dr	_	_	71,200	71,200
31	2020 ()				
				F P P P P P P P P P P P P P P P P P P P	· · · · · · · · · · · · · · · · · · ·	
			▼▼ ^A 000	(2)	(3) A000	√ A 000
m A M	drdr ्याः स्त्रीति	ी औ			3, 03	3, 03
m m	a. ta ma	'm	3 d r. r . P .	୍ୟେଷ ସେ		

	Six months ended 30 June	
	2021	2020
	RMB'000 (Unaudited)	(<u>M</u> 4000
a 4 a a .	72 502	2 8 1 8 2 4 4
The first of the second of the	73,503 (2,303)	2,818,244
5 mm		3 ,02 (20 ,2 ⁸)
ि <mark>3</mark> 0	71,200	2, 43, 84
D. f	dr 2 ra	4 4 (

22. CONTINGENT LIABILITIES

23. EVENTS AFTER THE REPORTING PERIOD

Sold back of the "18 Fosun Pharma 01" Corporate Bonds




Placing of new shares of Sisram Medical Ltd



24. APPROVAL OF THE INTERIM CONDENSED CONSOLIDATED FINANCIAL STATEMENTS



```
\det f = \{f(t), \dots, f(m)\}
D. I MPAT
  商→(商→(□) (遠東腸衣食品有限公司)
Product A de Maria A
```





```
P f m f d (深圳信生藥業有限公司), m M (深圳信生藥業有限公司), m M (廣東匯信藥業有限公司), d (水 (廣東匯信藥業有限公司), d (水 (東西信藥業有限公司), d (水 (東西信藥業有限公司), d (水 (東西に
 Am. dr.
                                                                      $ A.m.
                                                                      $ . Am<sub>→</sub> dr A
                                                                      Frith drift drift mills for mills for the first mills
 The state of the s
                                                                      mm . r . g 5 . r M mm
F 1 M mm
                                                                      m , (台州市投資有限公司)
                                                                       P dr ▼▼ dry yr
Sign de eller Diefer mitter de eller in de Signer et Bereit
D.5. D
                                                                   IN dir did i dm of
TES dia TES $
                                                                   TE CHECKET OF THE CHECKET
 p A A dr A of
                                                                      a a Pama
                                                                      р д д
•
                                                                      -P
                                                                              dr Ag . M Ag -P. M Ag
                                                                            } ⟨¶ d/
```

